





# **2012 Citizen Satisfaction Survey**

Town of Canmore

#### **Results Presentation**

Presented by: Jamie Duncan, Vice President



March 2013

© 2013 Ipsos. All rights reserved. Contains Ipsos' Confidential and Proprietary information and may not be disclosed or reproduced without the prior written consent of Ipsos.



### Methodology

- Telephone survey conducted with a randomly selected sample of 300 Canmore residents aged 18 years or older between October 10 and 25, 2012.
- Overall results are accurate to within ± 5.6 percentage points, 19 times out of 20. The margin of error will be larger for sample subgroups.
- Final data has been weighted to ensure the age and gender distribution reflects that of the actual population in the town of Canmore according to 2011 Census data. Any errors in calculation are a result of rounding.
- A focus group was held on February 23<sup>rd</sup>, with residents to further discuss the results. Quotations found throughout this presentation are directly from those participants.





### **DETAILED FINDINGS**



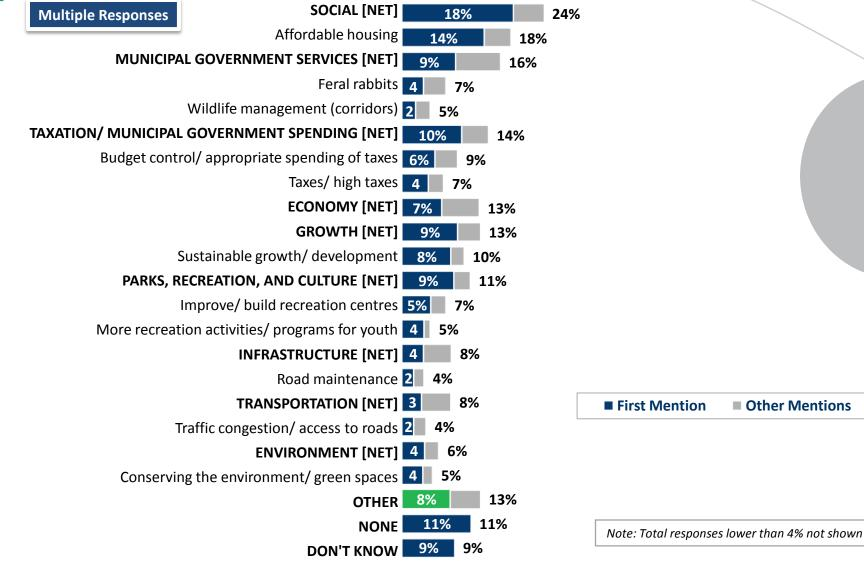


### **ISSUE AGENDA**





#### **Top of Mind Issues**



Q1. In your view, as a resident of Canmore, what is the most important issue facing your community, that is the one issue you feel should receive the greatest attention from your local leaders? Are there any other important local issues? Base: All respondents (n=300)

5

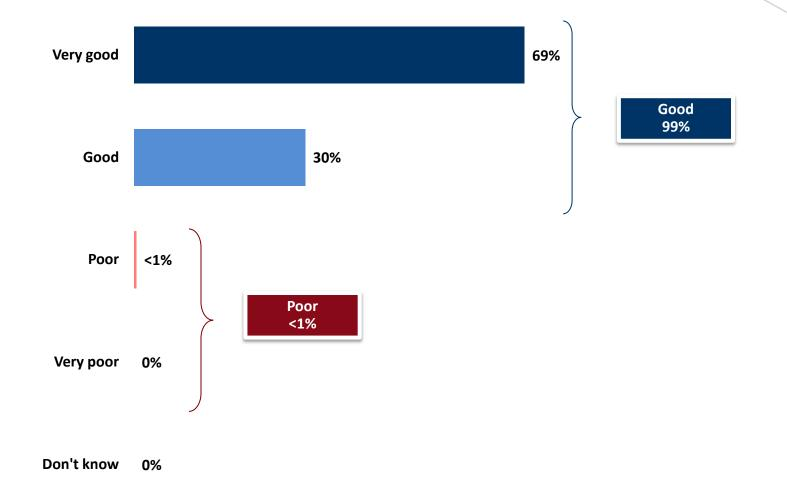


### QUALITY OF LIFE IN CANMORE





### **Overall Quality of Life in Canmore**



Q2. How would you rate the overall quality of life in Canmore today? Would you say... ? Base: All respondents (n=300)

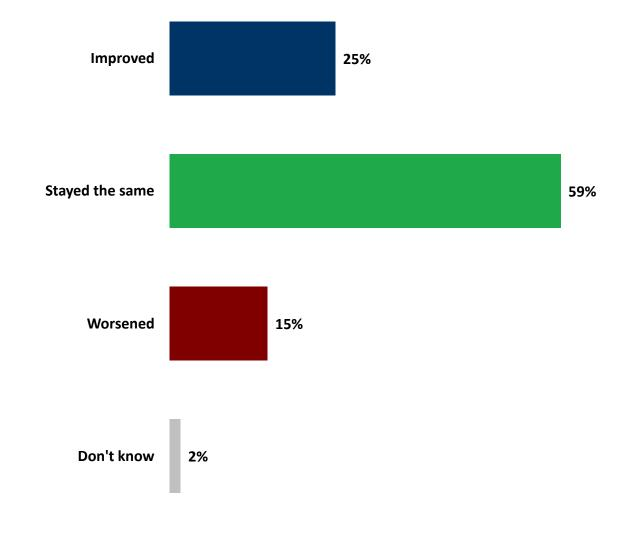


"It's the surrounding environment. When it was a mining town in the 60s, we had the same surrounding but it was a closed community, if you were an outsider, you were kept at arms length. So I often think about how nothing has changed in the surroundings, but it's a more pleasant place for most of us to live." - Focus Group Participant

The support for events like Winterfest and the Carnival and things like that are amazing. It makes me happy to tell my friends from out of town to say, 'Come and spent the weekend here because all these things are going on.' The Canada day parade is amazing, and I love that we have support for those things. – Focus Group Participant



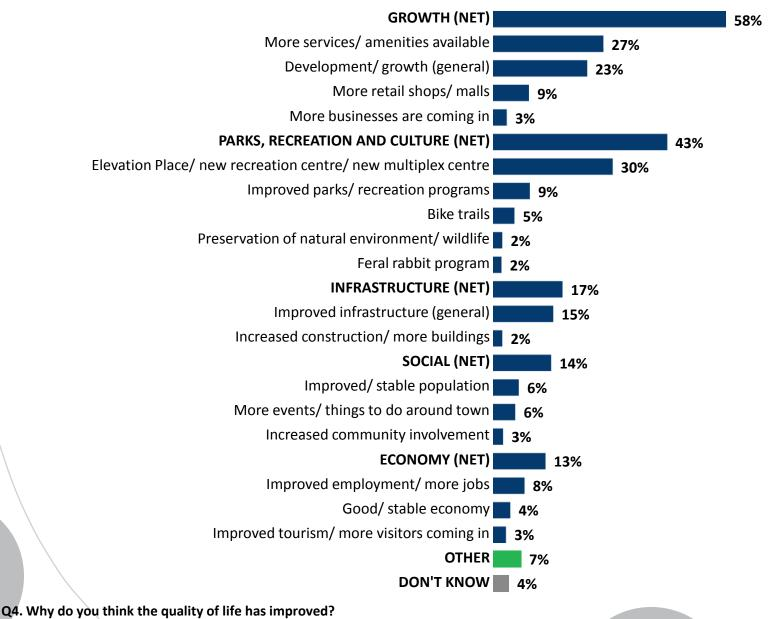
#### Past Three Years Perceived Change in the Quality of Life in Canmore



Q3. And, do you feel that the quality of life in Canmore in the past three years has ...? Base: All respondents (n=300)

### **Reasons for Improved Quality of Life**

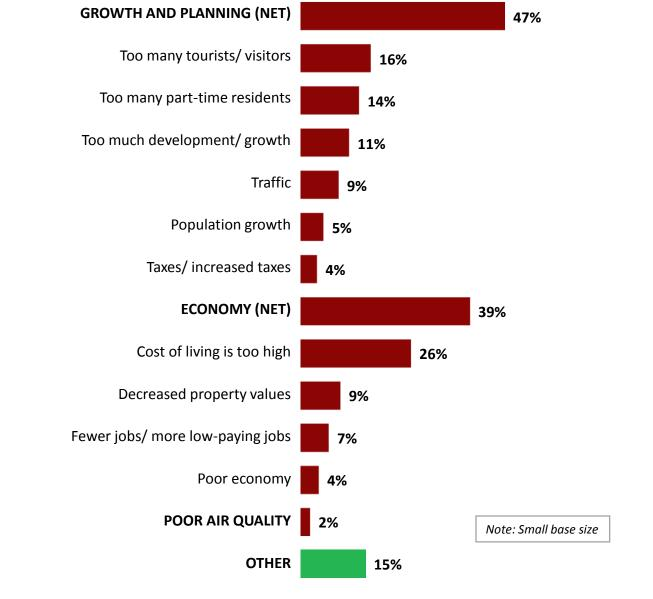
nso



Base: Respondents who say that quality of life has improved (n=64)



### **Reasons for Deteriorated Quality of Life**

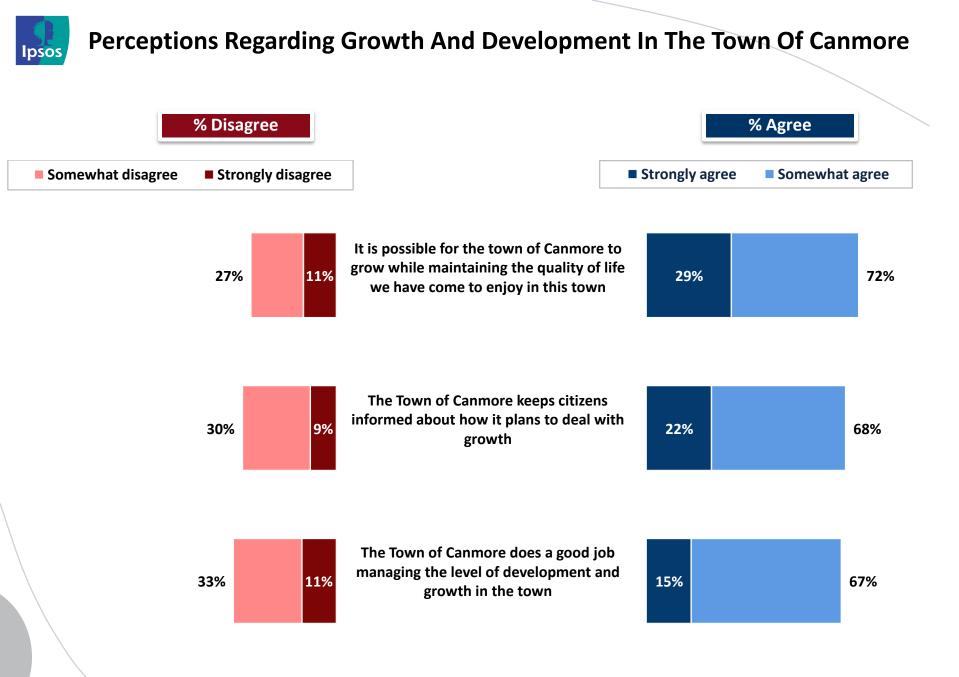


Q5. Why do you think the quality of life has worsened? Base: Respondents who say that quality of life has worsened (n=47)



# GROWTH AND DEVELOPMENT IN THE TOWN





G1. I'm going to read you a few statements about growth and development in the town of Canmore. Please tell me whether you agree or disagree with each. Base: All respondents (n=300)

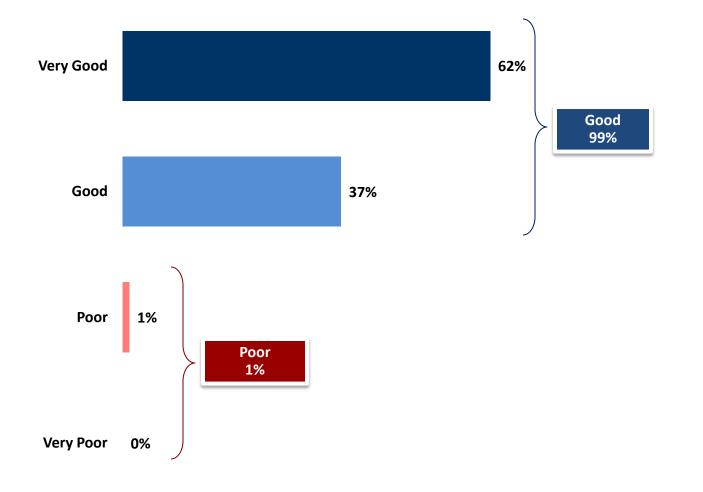


### ENVIRONMENTAL PERFORMANCE





### Perceptions About Overall State of Canmore's Environment

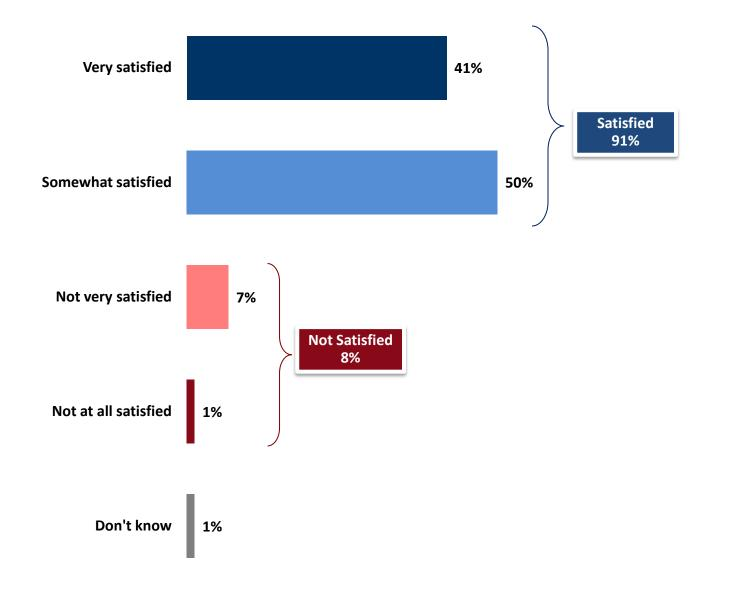


E1. Thinking about things such as air, water and land quality in Canmore how would you rate the overall state of Canmore's environment today? Would you say that it is...? Base: All respondents (n=300)

15



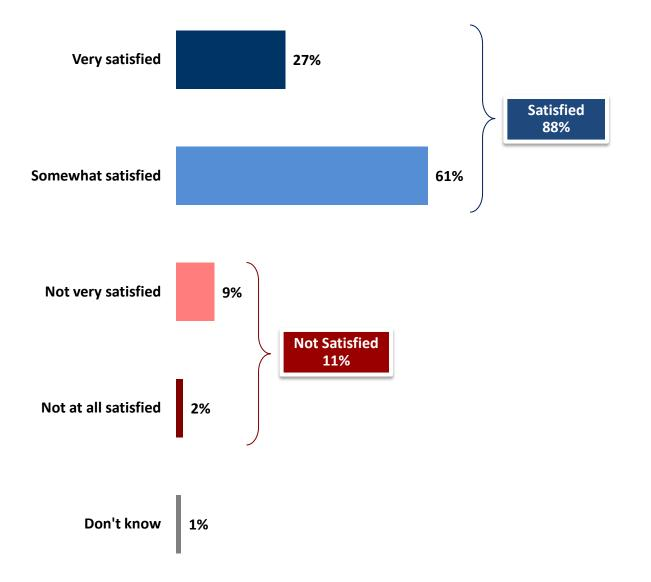
### Satisfaction with The Town's Environmental Performance



E2. How satisfied are you with the job The Town of Canmore is currently doing to protect the environment? Are you...? Base: All respondents (n=300)



### Satisfaction with The Town's Environmental Programs and Services



E3. How satisfied are you with Town of Canmore's programs and services aimed at helping residents reduce their environmental impact? Base: All respondents (n=300)

17

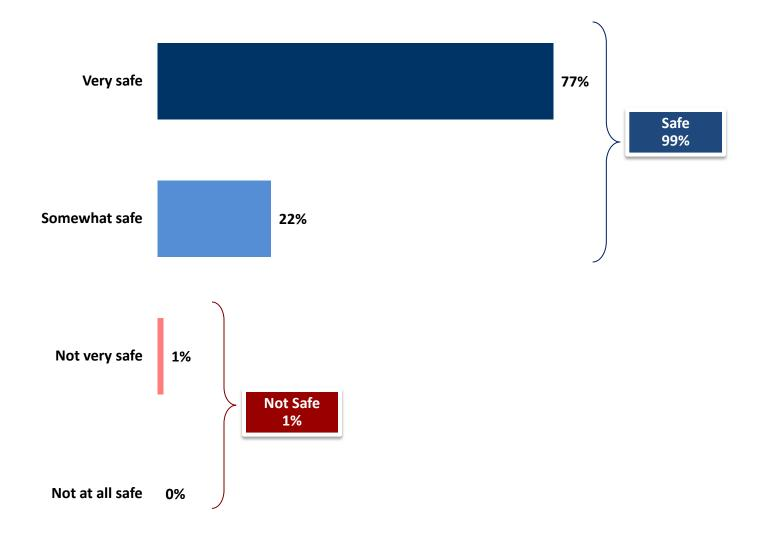


### PERCEPTIONS ABOUT PUBLIC SAFETY





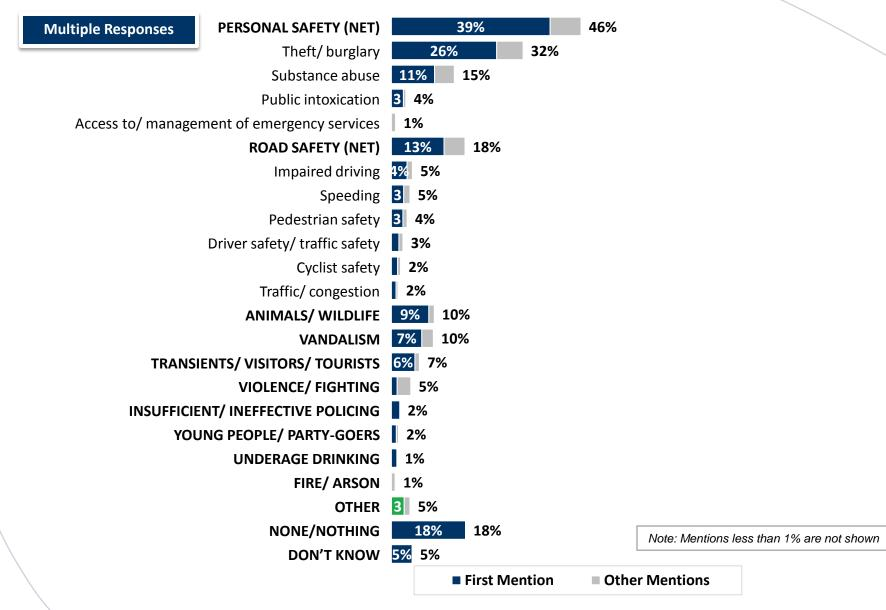
### **Perceived Safety in Canmore**



CMS1. Overall, would you say that Canmore is...? Base: All respondents (n=300)



### **Biggest Crime and Personal Safety Issue Currently Facing Canmore**



CMS2. In your opinion, what is the biggest crime and personal safety issue currently facing Canmore? Base: All respondents (n=300)



"It's the personal safety, we travel and we see how you are not safe. We don't even lock our doors at night. You are more concerned about meeting a bear or cougar than you are about being mugged." – Focus Group Participant

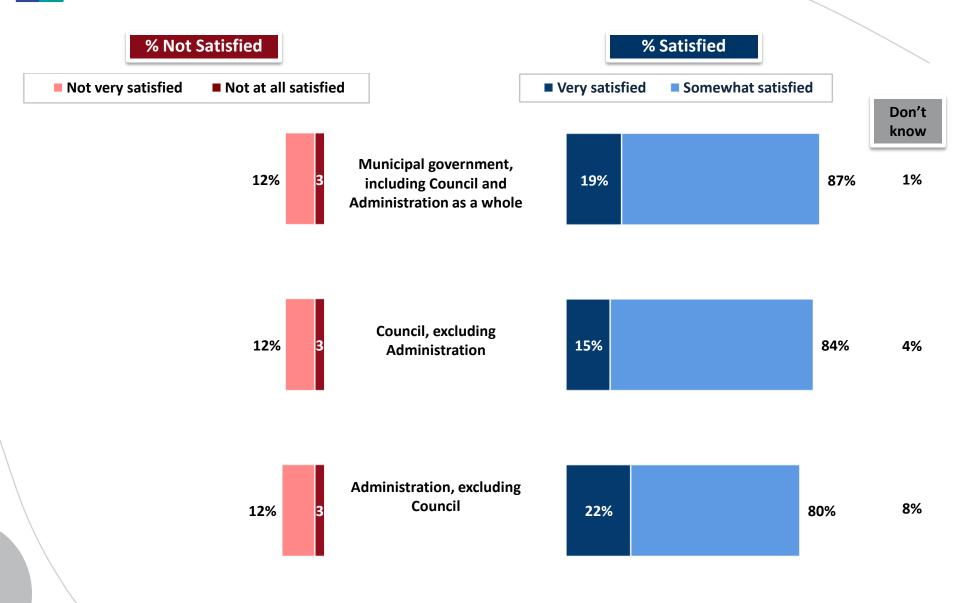


### **TOWN PERFORMANCE**



### lpsos

### **Overall Satisfaction with the Town of Canmore's Council and Administration**



Q6. Taking everything into account, how satisfied are you with the way The Town of Canmore's [INSERT ITEM] is going about running the community? Base: All respondents (n=300)

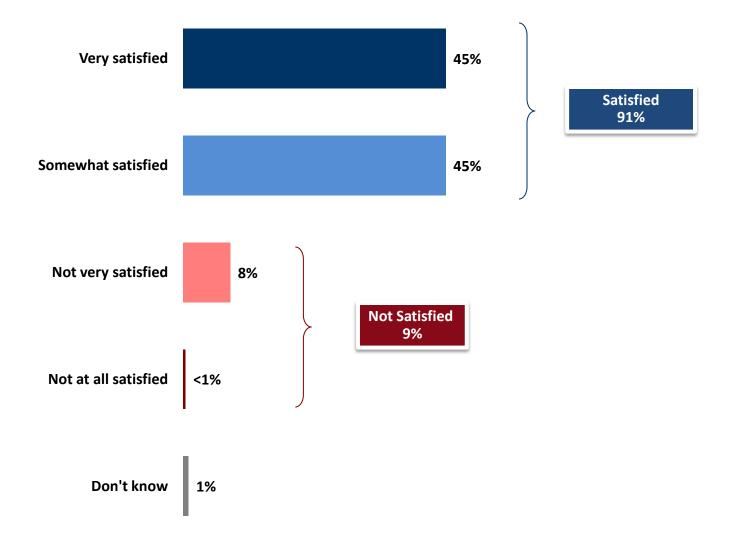


## SATISFACTION WITH TOWN SERVICES





### **Overall Satisfaction with Town Programs and Services**



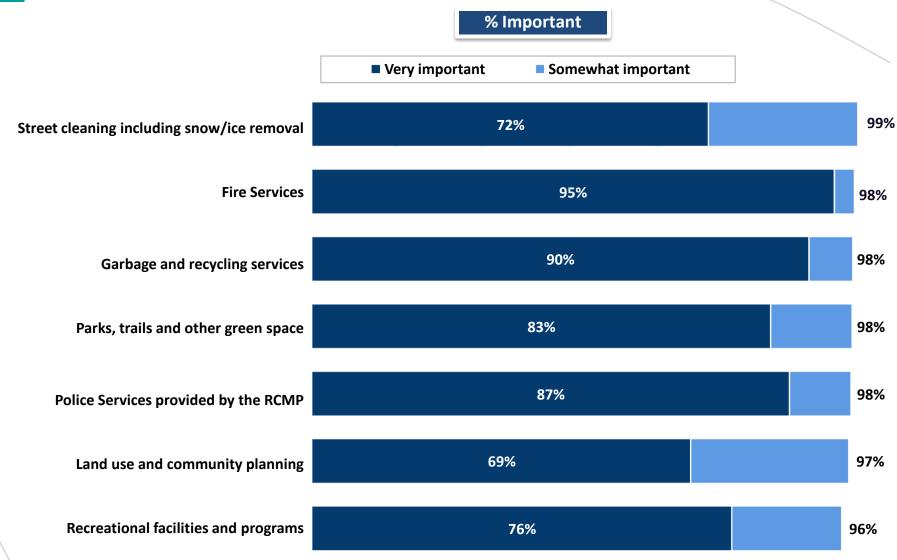
Q7x. How satisfied you are with the overall level and quality of services and programs provided by The Town of Canmore? Are you...? Base: All respondents (n=300)



I don't interact with the Town as much as I used to, so that's why I said "somewhat". Back in the day I would say dissatisfied, but that's not my impression now. People do return calls, but it does seem remote now. I don't interact with the people, but administration I don't interact with at all, so I chose lower down the scale.

lpsos

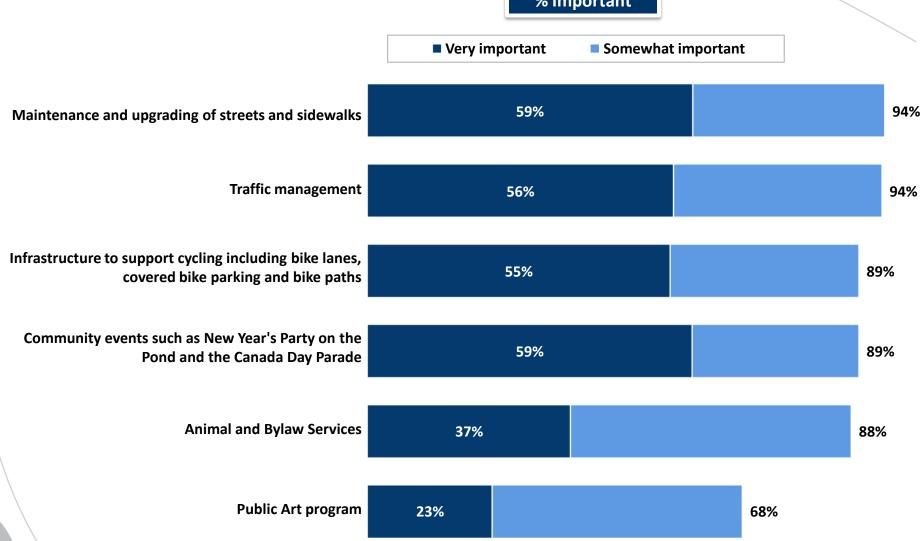
### **Importance of Town Programs and Services**



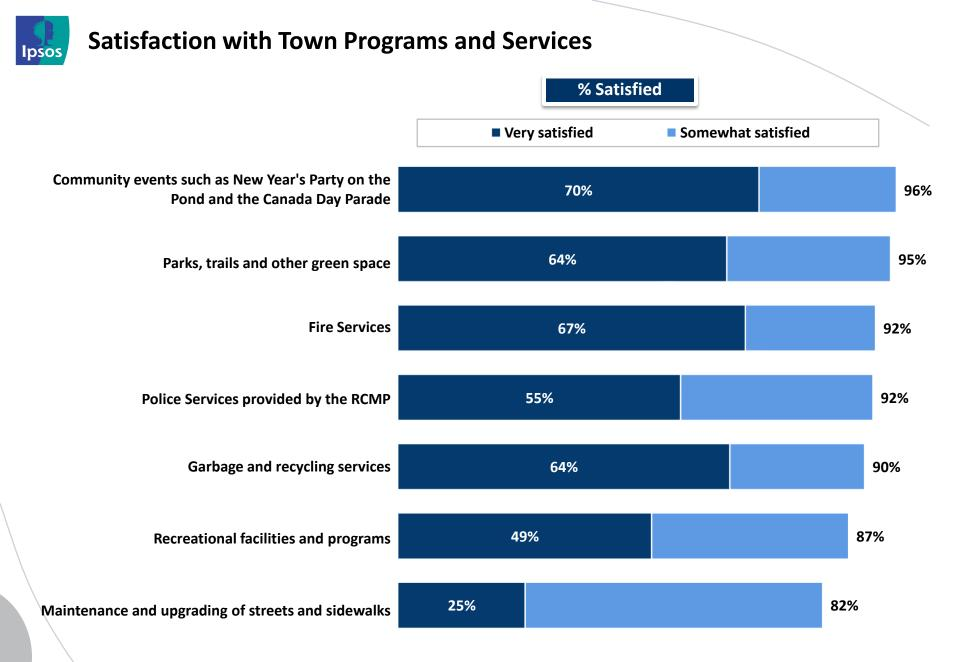
Q7. I am going to read a list of programs and services provided to you by the Town of Canmore. Please tell me how important each one is to you... Base: All respondents (n=300)

27

### Importance of Town Programs and Services (continued) % Important

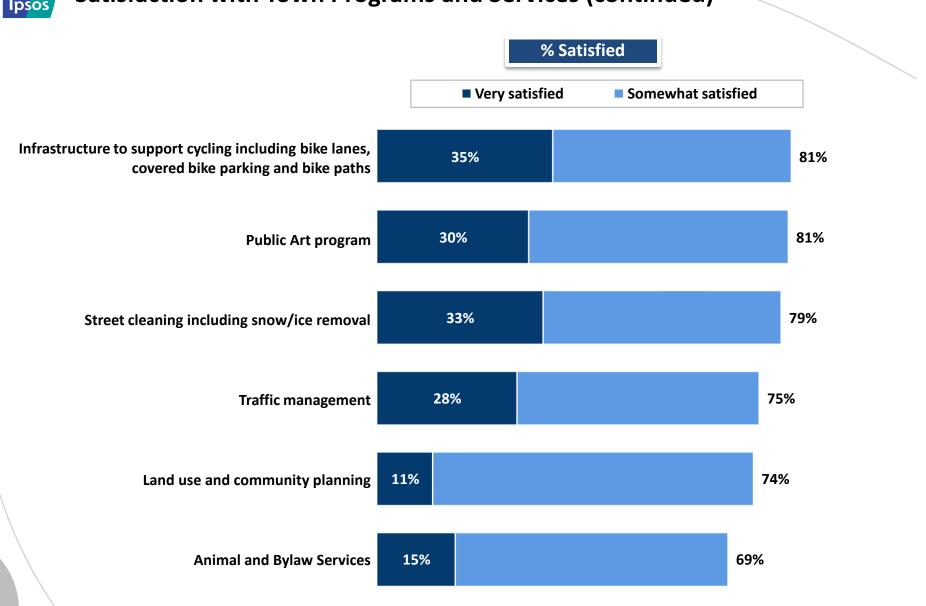


Q7. I am going to read a list of programs and services provided to you by The Town of Canmore. Please tell me how important each one is to you... Base: All respondents (n=300)



Q7a. Please tell me how satisfied are you with the job The Town is doing in providing this program or service? Base: All respondents (n=300)

### Satisfaction with Town Programs and Services (continued)

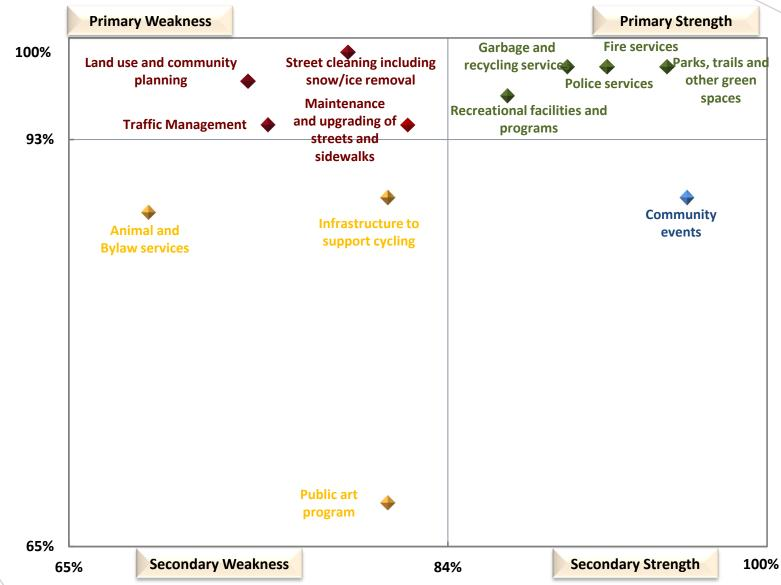


Q7a. Please tell me how satisfied are you with the job The Town is doing in providing this program or service? Base: All respondents (n=300)



Importance

#### Importance vs. Satisfaction Grid



Satisfaction



Animal & Bylaw Services: "I am a dog owner and I love the poop bags and the strategic locations. It's a wonderful service to the community. We have the most beautiful off dog leash parks in the world. I am worried about whether my fellow dog owners are as diligent as I am to pick up after the dogs. I think that they do an admirable job with the off leash areas." – Focus Group Participant

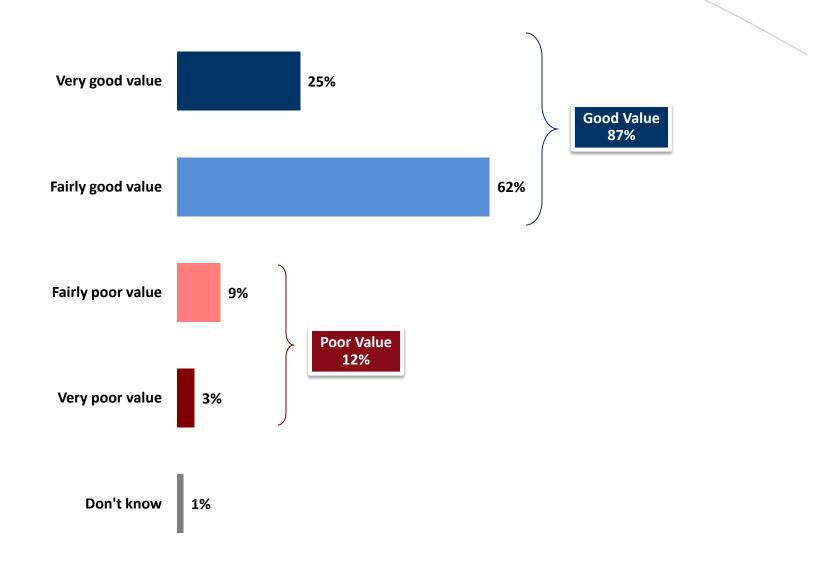
Animal & Bylaw Services: "There is not enough enforcement, most dogs are off the leash, in the wildlife border, and I don't know what you can do about that, and that concerns me." – Focus Group Participant

**Traffic Management:** "The lack of planning like with Elevation Place, the traffic planning pattern, they haven't thought it through." – Focus Group Participant





### Perceived Value of Property Taxes



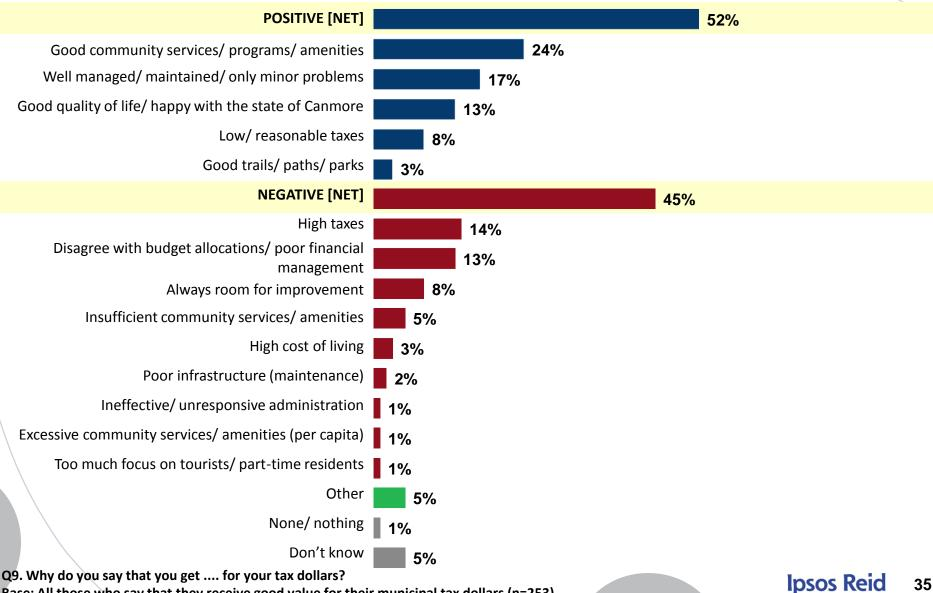
34

Q8. Thinking about all the programs and services you receive from the Town of Canmore, would you say that overall you get good value or poor value for your tax dollars? Base: All respondents (n=300)



### **Reasons for Perceived Value of Property Taxes**

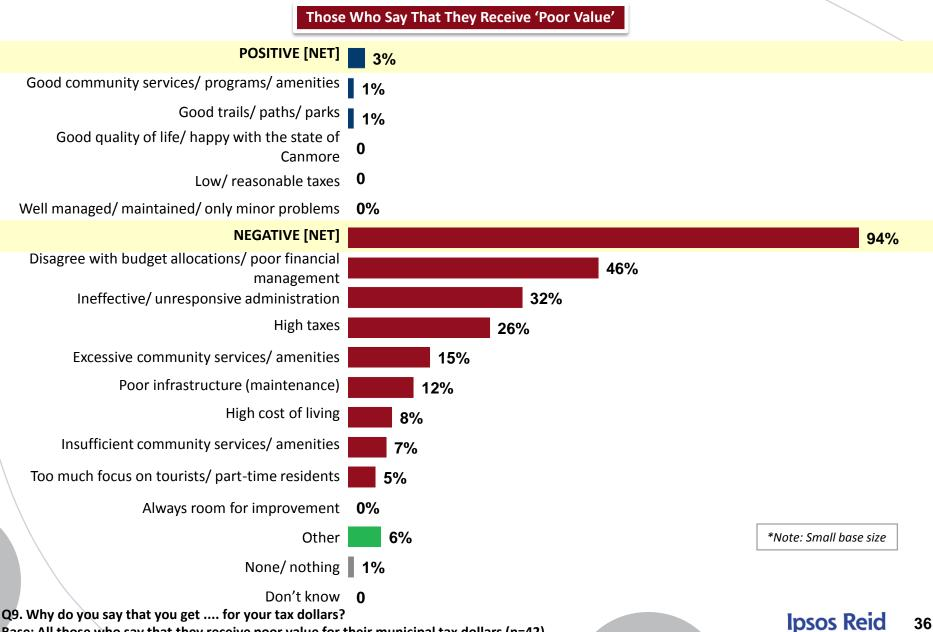
Those Who Say That They Receive 'Good Value'



Base: All those who say that they receive good value for their municipal tax dollars (n=253)



### **Reasons for Perceived Value of Property Taxes**



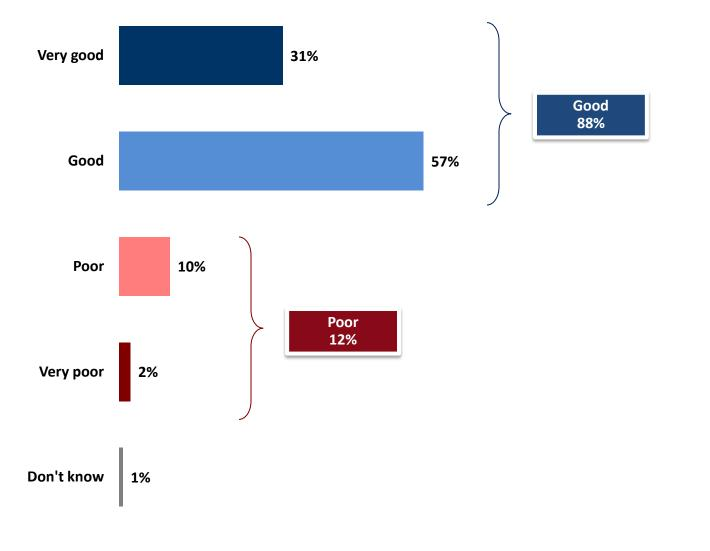
Base: All those who say that they receive poor value for their municipal tax dollars (n=42)



## TOWN COMMUNICATIONS & WEBSITE



#### **Overall Rating of Town Communications** lpsos



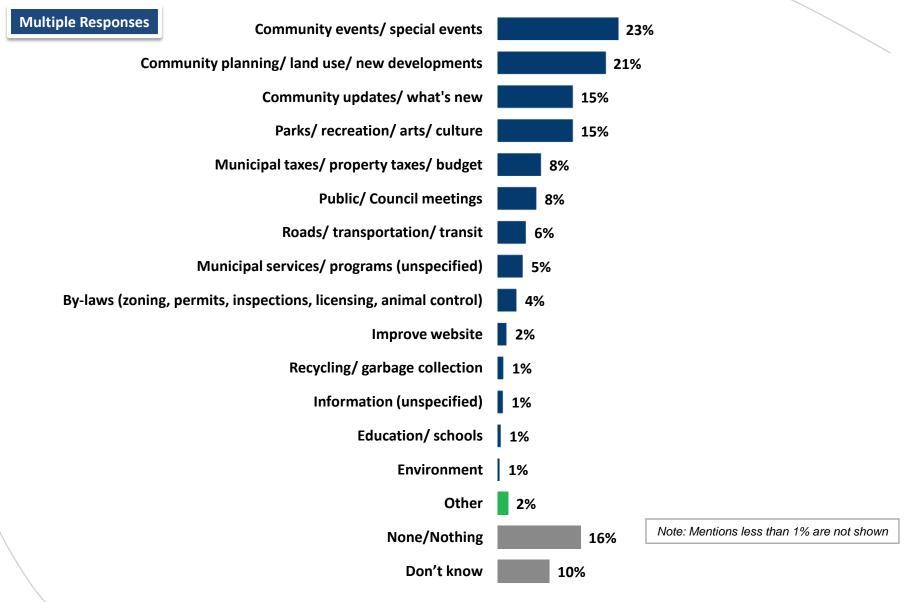
Q10. Overall, how would you rate The Town of Canmore in terms of how well it communicates with citizens about its services, programs, policies and plans? **Ipsos Reid** 

38

Base: All respondents (n=300)



#### **Information Needs**

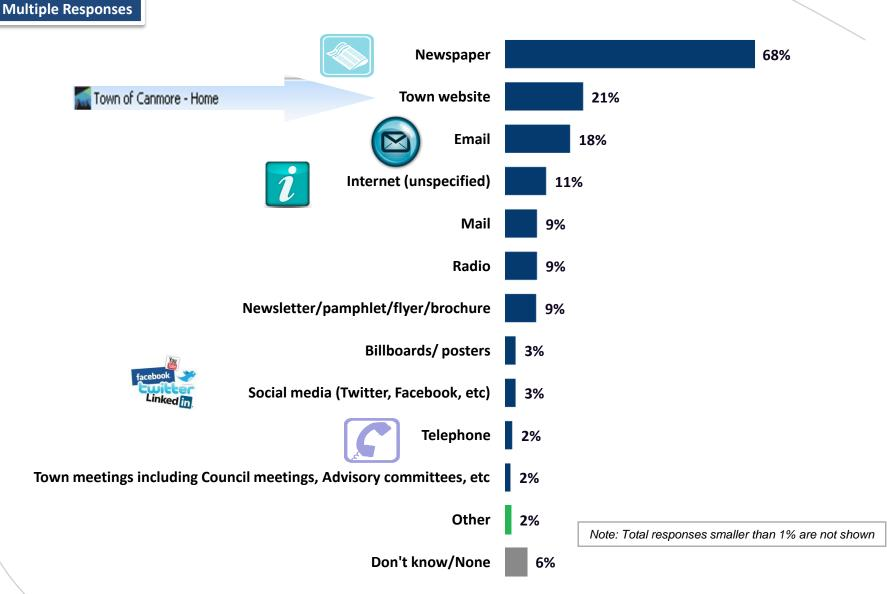


Q11. Thinking about your information needs, what kinds of information do you want The Town of Canmore to provide you with? Base: All respondents (n=300)

39



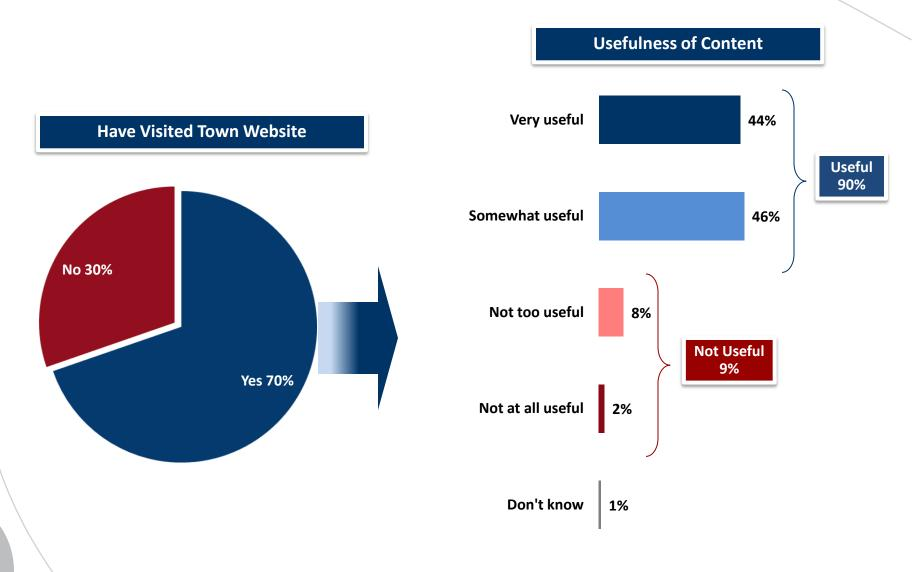
### **Preferred Communication Channels**



Q12. And what methods would be best for The Town of Canmore to communicate information to you? Base: All respondents (n=300)

Website Visitation

pso



W1. Have you been to The Town of Canmore's website in the last twelve months? Base: All respondents (n=300)
W2. How useful was the content of information and online services available on the website?
Base: Respondents who have visited the Town's website in the last 12 months (n=203)

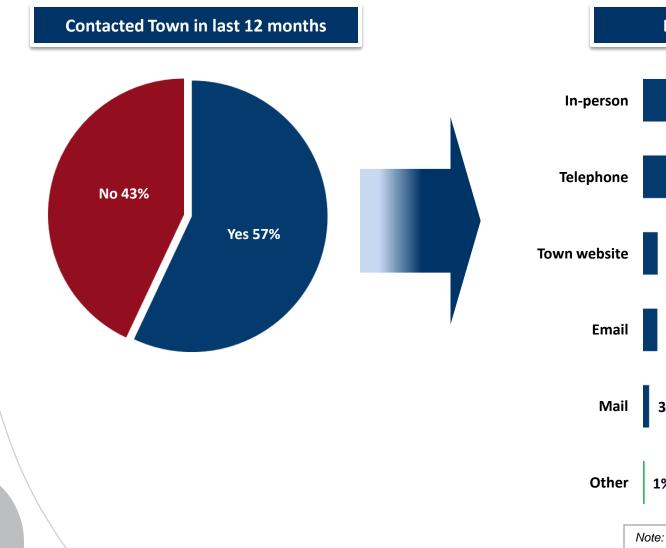


### CONTACT WITH THE TOWN OF CANMORE

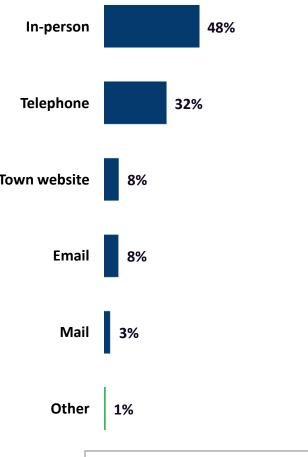




#### **Contact with the Town of Canmore**



Method of Contact

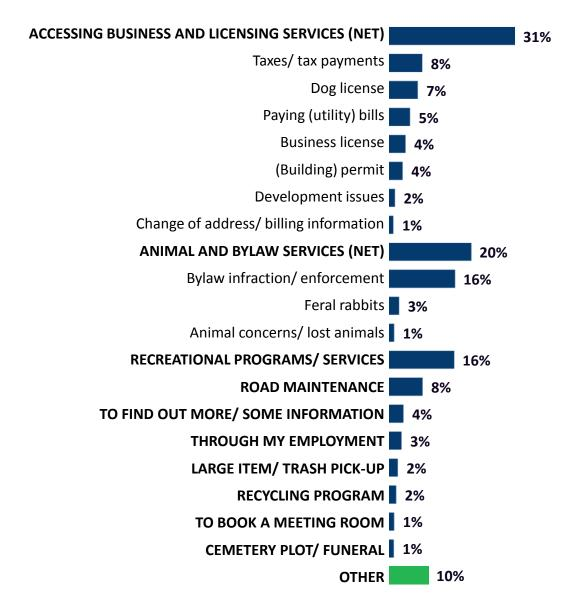


Note: Total responses smaller than 1% are not shown

CS1. In the last 12 months, have you personally contacted or dealt with The Town of Canmore or one of its employees? Base: All respondents (n=300) CS3. How did this contact occur? Base: Respondents who have contacted the Town in the last 12 months (n=184)



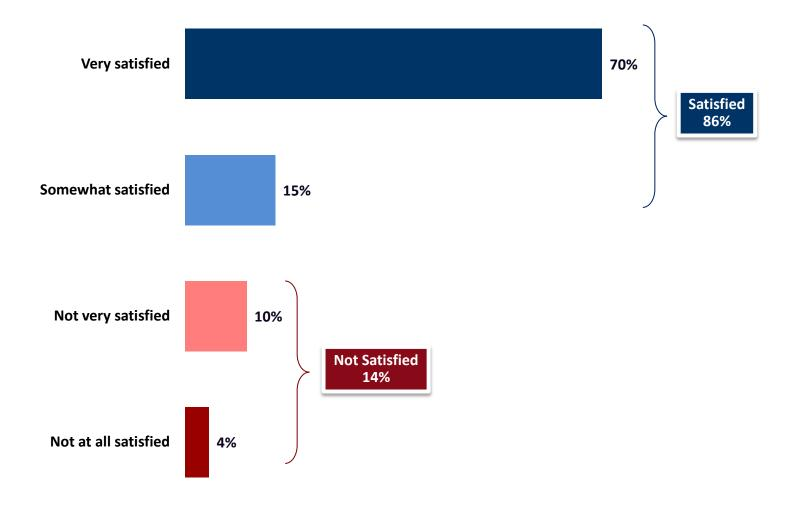
### Main Reason for Contacting the Town of Canmore



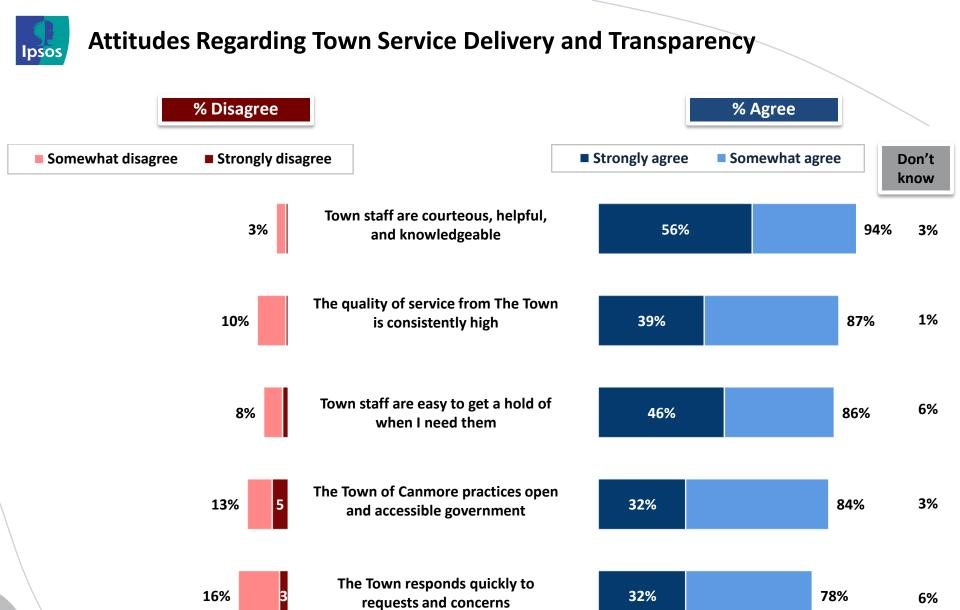
CS2. What was the main reason you contacted The Town of Canmore? Base: Base: Respondents who have contacted the Town in the last 12 months (n=184)



#### Satisfaction with Town Contact



CS4. How satisfied are you with the overall service you received? Base: Respondents who have contacted the Town in the last 12 months(n=184)



CS5. Thinking about your personal dealings with The Town of Canmore, your general impressions and anything you may have read, seen or heard, please tell me whether you agree or disagree with each of the following statements about The Town? Base: All respondents (n=300)



- This is a good news story and a balanced report card.
- Canmore is a very happy community. There is a great quality of life and lots of community pride.
  - Satisfaction / Perceived Performance in key areas is very high.
    - But there are opportunities to shift perceptions moving forward.
- Opportunities to demonstrate greater value for money.
- Town communications and website rate well opportunity to include more information to meet citizen needs and increase focus on growth/development.
  - Important Note: Elevation Place planning, budget and communications.
- Town staff are seen to be delivering outstanding customer service important message to reinforce both internally and externally.





Jamie Duncan Vice President, Public Affairs - Ipsos Reid

> 635 8 Avenue SW, Suite 600 Calgary, AB , Canada T2P 3M3

Phone: 403.294.7385 email: jamie.duncan@ipsos.com



Shrishma Davé Research Associate, Public Affairs - Ipsos Reid

> 635 8 Avenue SW, Suite 600 Calgary, AB , Canada T2P 3M3

Phone: 403.294.7396 email: shrishma.dave@ipsos.com

© 2013 Ipsos. All rights reserved. Contains Ipsos' Confidential and Proprietary information and may not be disclosed or reproduced without the prior written consent of Ipsos.

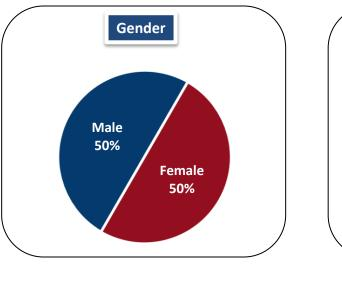
Thank you



# DEMOGRAPHICS





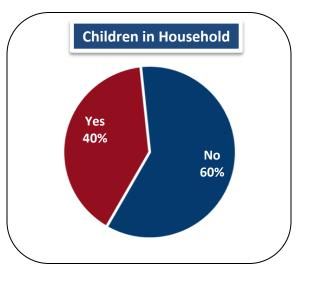


(	Income	
	Less than \$30,000	4%
	\$30,000 to just under \$60,000	21%
	\$60,000 to just under \$90,000	19%
	\$90,000 to just under \$120,000	27%
	\$120,000 or more	24%
	Don't know	6%
$\boldsymbol{\mathcal{N}}$		

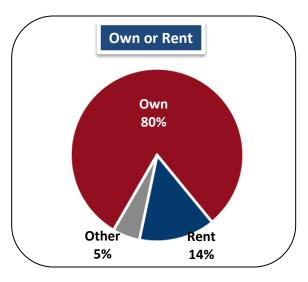
Age		
	18-24	6%
	25-34	23%
	35-44	15%
	45-54	26%
	55-64	17%
	65+	13%
	Mean	46.5

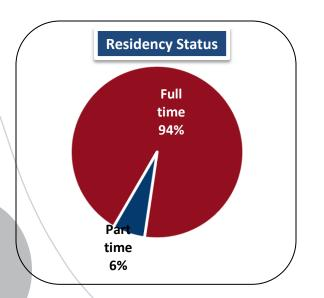
	Number of People In Household		
1	10%		
2	40%		
3	26%		
4	18%		
5	6%		
6	1%		
Don't know	1%		
Mean	2.7		

Education				
Completed high school or less	11%			
Some post secondary or completed a college diploma	39%			
Completed university degree or post-grad degree	50%			
Don't know	1%*			
_				









Tenure in Canmore		
0	1%	
1	3%	
2	2%	
3	7%	
4	3%	
5	4%	
6-10	27%	
11-20	34%	
21-30	12%	
More than 30	8%	
Mean	14.4	

